## **Okemos Public Schools**

# Reconfirmation of Extended Learning Plan

March 22, 2021

#### Reconfirm Instructional Delivery Model

**District Model:** Beginning March 22nd, students have the option to remain 100% remote or to return to in-person instruction for 4 hours a day, 5 days a week. The district will provide 20 hours of in-person instruction for students.

**Pre-K:** Beginning March 22nd, students have the option to remain 100% remote or to return to in-person instruction.

**Elementary (K-4), Middle School (5-8), High School (9-12):** Beginning March 22nd, students have the option to remain 100% remote or to return to in-person instruction for 4 hours a day, 5 days a week.

#### Reconfirm Instructional Delivery Model

Weekly Student Schedule Overview					
	AM Session  Concurrent learning with in-person & remote students	Student Lunch Transportation Home Independent Work	PM Session Asynchronous Learning		
Elementary Schools	9:00-1:00	1:00-2:30	2:30-3:55		
Kinawa 5-6 School	8:45-12:45	12:45-2:15	2:15-3:30		
Chippewa Middle School	7:55-11:55	11:55-1:25	1:25-2:40		
Okemos High School	7:45-11:45	11:45-1:15	1:15-2:35		

### Elementary (2) Two-Way Interactions

\*Minimum requirement of 75% - Remote (In-person)

	February 17-23	February 24- March 2	March 3- 9	March 10- 16
Kindergarten	99.43%	99.13%	99.68%	100% (100%)
1st	99.23%	97.98%	97.68%	99.48% (100%)
2nd	99.48%	99.48%	98.98%	98.50%
3rd	99.25%	99.23%	98.99%	99.25%
4th	98.69%	98.93%	98.40%	98.74%

#### Secondary (2) Two-Way Interactions

\*Minimum requirement of 75%

	February 17-23	February 24- March 2	March 3- 9	March 10- 16
5th	100%	100%	100%	99.70%
6th	99.70%	99.70%	100%	99.43%
7th	99.70%	99.70%	100%	100%
8th	99.68	99.70%	100%	100%
9th	99.50%	99.80%	99.75%	100%
10th	100%	99.70%	100	99.70%
11th	100%	99.70%	99.70%	100%
12th	99.80%	100%	99.70%	100%



	February 17-23	February 24- March 2	March 3- 9	March 10- 16
District In-person Averages	N/A	N/A	N/A	100%*
District Remote Averages	99.57%	99.47%	99.45%	99.60%

<sup>\*</sup>In-person includes only Kindergarten and 1st Grade for this time period



**Goal 1 -** All students (K-8) will improve performance in Reading/ELA from Fall to Spring as measured by Fastbridge.

Kindergarten and 1st Grade Benchmark and Classroom Assessment

#### Report Card Data

Samples of what teachers use to collect classroom data:

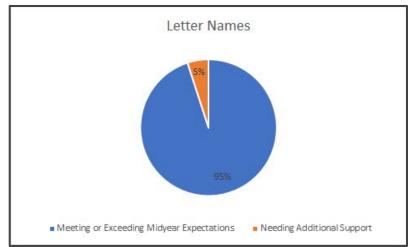
- Reading curriculum assessments
- FlipGrid Videos
- RS Assessments
- Observations
- Google Forms
- One-on-one assessments (such as LN, LS, Sight Words, etc.)
- Fluency checks
- RAZ Kids feedback

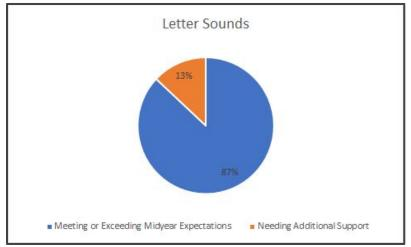
#### Reading Benchmark Assessments

**Goal 1 -** All students (K-8) will improve performance in Reading/ELA from Fall to Spring as measured by Fastbridge.

	Proficient	Not Proficient
Fall Kindergarten (letter identification)	71%	29%
Target- 14 letter names/minutes		
Winter Kindergarten (letter identification)	27%	73%
Target- 42 letter names/minutes		

Additional data below from Semester 1 report cards





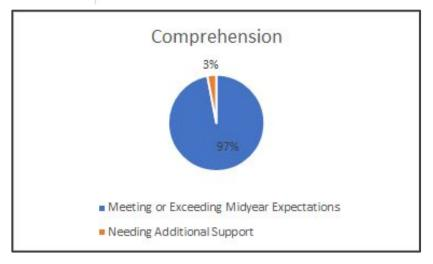
#### Reading Benchmark Assessments

**Goal 1 -** All students (K-8) will improve performance in Reading/ELA from Fall to Spring as measured by Fastbridge.

8	Proficient	Not Proficient	
Fall- 1st Grade (Nonsense Words)	48%	52%	
Target- 10 words/minute			
Winter- 1st Grade (Nonsense Words)	41%	59%	
Target- 17 words/minute			

Additional data below from Semester 1 report cards





#### **Extended Learning Plan Education Goal**

**Goal 3 -** All students (2-12) will decrease their risk level in social, emotional, and academic behaviors from Fall to Spring as measured by Fastbridge.

- In analysis of student outcomes, data will be disaggregated with a specific focus on students with disabilities, Black or African American students, and economically disadvantaged students.
- All teachers will use the formative assessment process to support adjustment to teaching & learning, to support meaningful student progress towards healthy social, emotional, and academic behaviors.
- Results from screening assessments and formative assessment will be continuously discussed and analyzed by staff.

#### Social Emotional Screening

**Goal 3 -** All students (2-12) will decrease their risk level in social, emotional, and academic behaviors from Fall to Spring as measured by Fastbridge.

2nd-4th Grade Students

	Low Indicators	Some Indicators
AII	82%	18%
Fall- All	79%	21%
Asian	89%	11%
Black or African American	83%	17%
Fall- Black or African American	79%	21%
Two or More Races	82%	18%
White	78%	22%
Students with Disabilities	66%	34%
Fall- Students with Disabilities	59%	41%
Students without Disabilities	83%	17%
Economically Disadvantaged Students	77%	23%
Fall- Economically Disadvantaged Students	71%	29%
Non-Economically Disadvantaged Students	81%	19%

#### Social Emotional Screening

**Goal 3 -** All students (2-12) will decrease their risk level in social, emotional, and academic behaviors from Fall to Spring as measured by Fastbridge.

#### 5th-8th Grade Students

	Low Indicators	Some Indicators
All	83%	17%
Fall- All	83%	17%
Asian	90%	10%
Black or African American	74%	26%
Fall- Black or African American	78%	22%
Two or More Races	76%	24%
White	82%	18%
Students with Disabilities	65%	35%
Fall- Students with Disabilities	59%	41%
Students without Disabilities	85%	15%
Economically Disadvantaged Students	72%	28%
Fall- Economically Disadvantaged Students	74%	26%
Non-Economically Disadvantaged Students	86%	14%

#### Social Emotional Screening

**Goal 3 -** All students (2-12) will decrease their risk level in social, emotional, and academic behaviors from Fall to Spring as measured by Fastbridge.

9th-12th Grade Students

	Low Indicators	Some Indicators
All	81%	19%
Fall- All	77%	23%
Asian	87%	13%
Black or African American	71%	29%
Fall- Black or African American	79%	21%
Two or More Races	79%	21%
White	80%	20%
Students with Disabilities	51%	49%
Fall- Students with Disabilities	61%	39%
Students without Disabilities	83%	17%
Economically Disadvantaged Students	77%	23%
Fall- Economically Disadvantaged Students	68%	32%
Non-Economically Disadvantaged Students	82%	18%

	Two-way Communication	Benchmark Data (Math & Reading)	Screener Data (Social & Emotional Health)	Survey Results, COVID Handbook updates, or Extended Learning Plan updates (if available)
April	X			x
May	Х			x
June	X	X	X	X